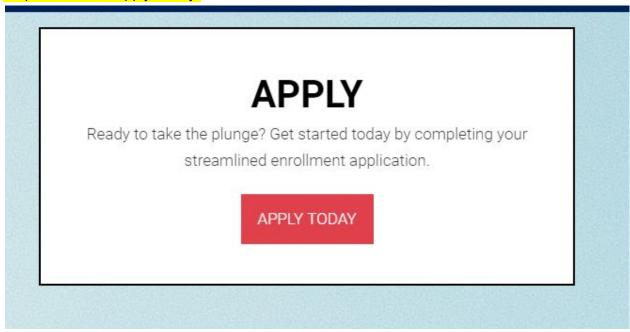
Step 2: Click on "Apply Today"



Step 3: Click "Create an Account"

Create Account

With an account, you can...

- Complete forms online
- · Save and return to forms in progress
- Print form history

Create Account

Step 4: Create a login to begin the application.

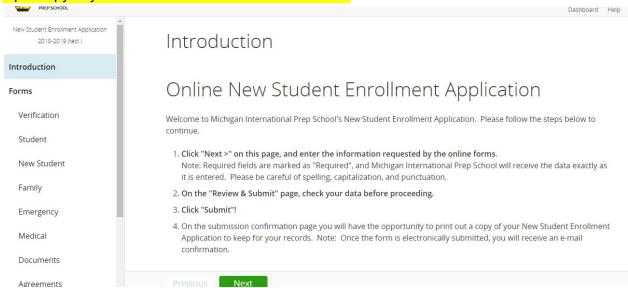
Create an Account

Enter the following required information to continue. This account is meant to be created by an adult family member. It is important to create only one account per household so that the system will be able to save and access your information correctly.

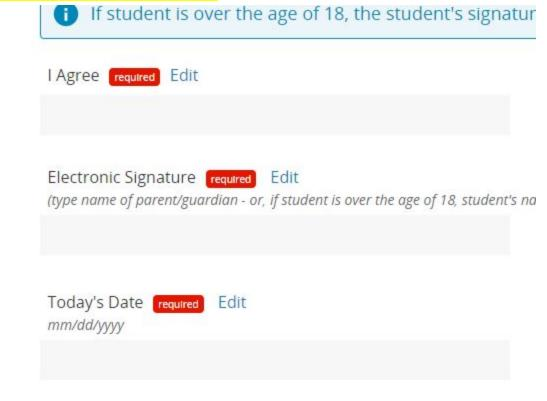
Don't Have an Email Address? We suggest that you obtain a free email account online through Google or Yahoo.



Step 5: Complete the application by filling in the blanks, then click next. You will need to upload a pdf copy of your birth certificate and driver's license.



Step 6: Review and Submit Application





Thanks for applying! Please allow Michigan International Prep School up to two weeks to process your application. You will receive a confirmation email within 24-48 hours of receipt of application.